The Principle and Operation of the Superior Whippet Finger Tip Control

Retail Sales Manager's Film Service

COPYRIGHTED 1929 BY WILLYS-OVERLAND, INC.

One in a series of original filmstrips preserved for their historical value and presented to the members of the Willys Overland Knight Registry

> Assembled by Spence Fowler (member #4536) sdf@worldnet.att.net http://sdf.home.att.net

> > March, 2000




This film is of utmost importance. It visualizes the principle, construction and operation of Finger Tip Control. It also pictures how this feature simplifies the mechanics of motoring, adding to the ease and safety of driving.

The Superior Whippet is the first car to offer the convenience of Finder Tip-Control. It is also the only low priced car providing the advantages of this control system. It is available without additional cost.

Many varied types of controls have been used by manufacturers. A wide variety is still employed. Until the introduction of the Superior Whippet no standard system was adopted.

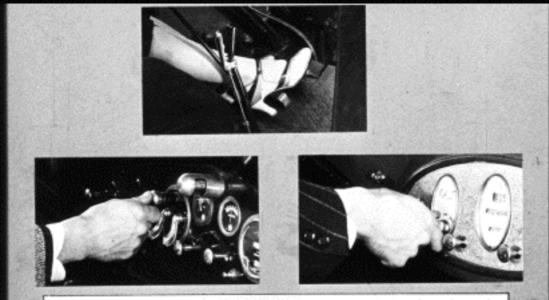
Some manufacturers placed the horn button on the instrument panel - - obviously an out-of-the-way place. This proved dangerous because of its inaccessibility.

HORN BUTTON






The light switch likewise has been placed here and there by many manufacturers. Some install it under the steering wheel on the instrument panel which obviates a change from a safe driving position. Still other designing engineers have placed the light control on the toe board beside the clutch pedal making another foot operation necessary in addition to starting, brakes, accelerator and clutch.



All of these control positions reflect very slight forethought for the convenience and safety of the driver and passengers. It has been the ambition of Willys-Overland to combine, in one central position, all operations of light switch, light control, horn sounding and starting.




The most logical and reasonable position for combined routine driving operations is naturally right in front of the driver, centralized in the center of the steering wheel, within a slight gesture of his hands.




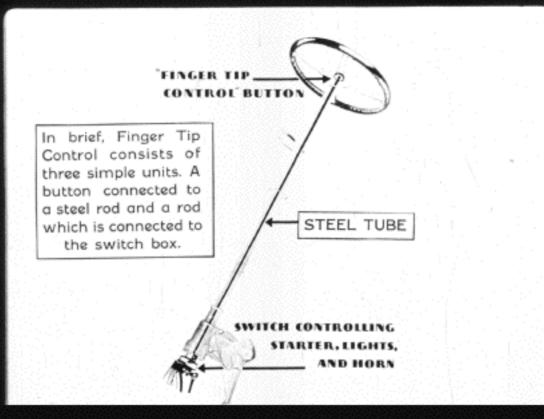
By the adoption of an advanced and surprisingly simple control arrangement Willys-Overland has centralized all of these operations at one point. It is fittingly termed, FINGER TIP CONTROL.

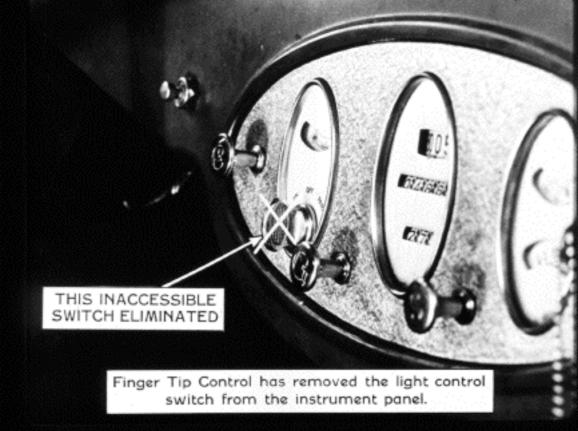
Desiring all the advanced features of modern motor car construction you will enthusiastically endorse FINGER TIP CONTROL, especially when you understand its principle and become familiar with its exclusive advantages of operation.



---SHAFT STEEL The button is connected to a steel rod or shaft which runs through the steering post.








It has entirely eliminated the old style starter button and switch usually annoyingly out of reach, far on the toe board.

1. 14 14





Finger Tip Control has made this tangled mass of wires obsolete. The switch assembly, ordinarily concealed is a most unaccessible place under the cowl and behind the instrument panel, has been removed.



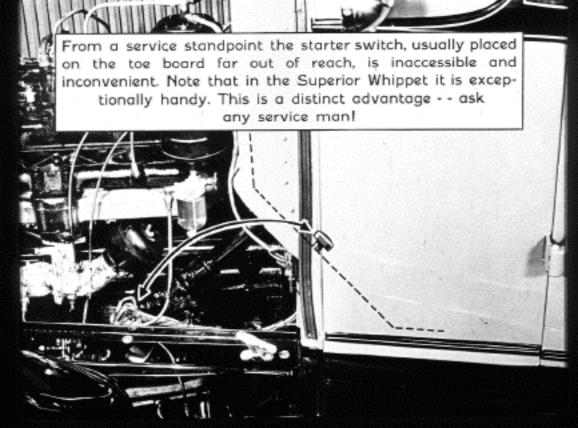



The Superior Whippet's Finger Tip Control has likewise done away with horn or light wires in the steering post.



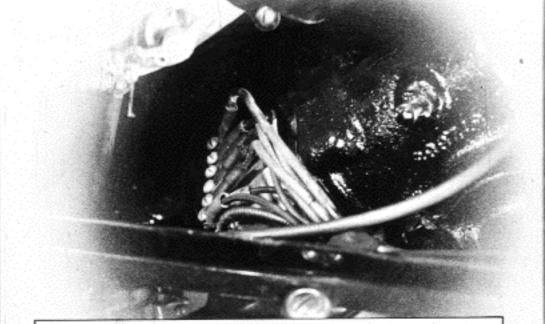


under the left of the hood and can be reached much easier than the old type switches.

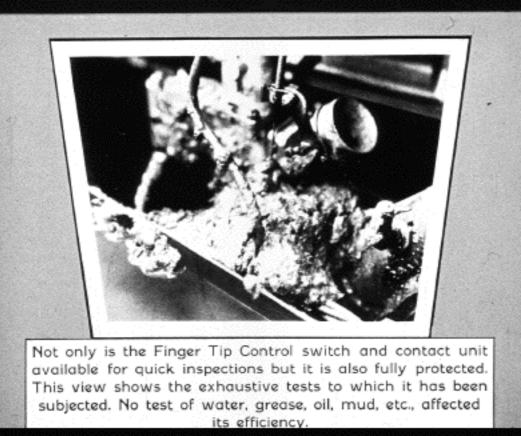




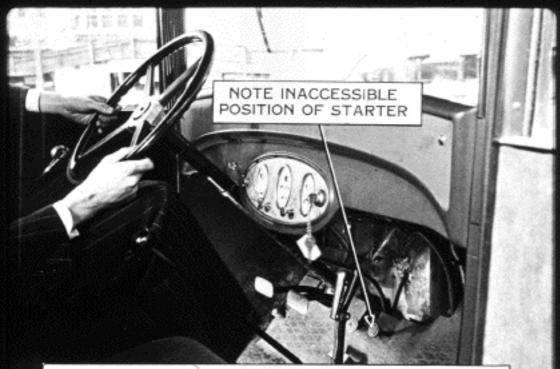
Likewise the horn contact often built into the steering column head has been embodied in this accessible control unit. This also simplifies servicing and eliminates electric wires in the steering post.




Finger Tip Control affords a great and exclusive advantage if an adjustment or servicing is necessary. All contacts, as you see, are accessible. They have been removed from the customary remote and out-of-reach places.



You have seen the advantages of Finger Tip Control as applied to simplicity of design and construction, now view how this exclusive feature simplifies the mechanics of driving.



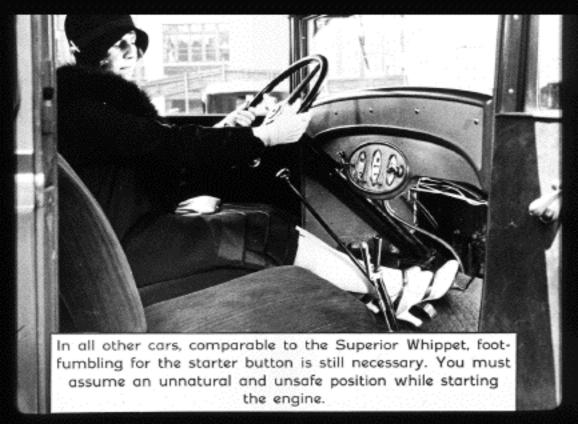
The Superior Whippets are the only low priced cars affording you advantages of Finger Tip Control. In all comparable cars the old style starting button, in its inconvenient place, is used.



advantages. View what some of them are.

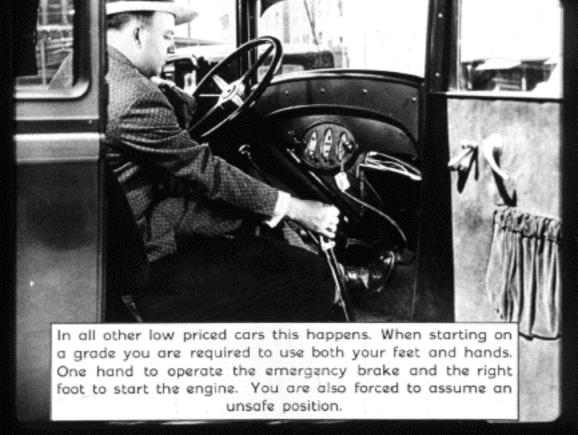


With Finger Tip Control starting is now a perfectly natural and easy function of driving. An effortless pull of this button engages the starting motor. You remain in a comfortable position.





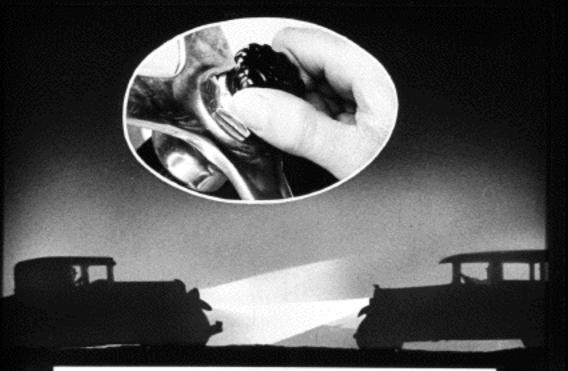
In the Superior Whippet every factor of safety is yours when starting or restarting on a hill. Both feet are free to operate the foot pedals. There is no jerking of the emergency lever, no sliding backward into the car behind or the ditch, no disturbance from a natural driving position.




The Superior Whippet's Finger Tip Control is likewise as safe and convenient for the operation of lights and horn sounding. Every function of the routine driving requirements may be accomplished by an effortless gesture of the hand.


When driving on dark highways adequate light is essential to safety. A simple full right turn of this button gives ample illumination.

BRIGHT



And when passing a car and you wish to be courteous a left turn, one position right from "bright", lowers the light beam.





Finger Tip Control is a fundamental improvement over all other methods of performing the routine requirements of motoring.

You can keep your foot always on the brake when starting or restarting on a hill. Finger Tip Control eliminates the danger of rolling backward when starting on a grade.

When you drive the Superior Whippet yourself and experience the convenience of Finger Tip Control you will realize why everyone welcomes its exclusive advantages.

out, holding film by the edges. Be sure to keep fingers off dull side of film. **WILDING PICTURE PRODUCTIONS** INC. 1358 ~ Mullett St. DETROIT ----- MICH.